



TPAD ONLINE TRAINING

ON

MANAGING PC OPERATIONAL WORK PLAN

CREATING OPERATIONAL WORK PLAN



CONTENT

- 1. Creation of an institution Operational Work Plan
- 2. Editing of Created Operational Work Plan
- 3. Updating of an institution Operational Work Plan
- 4. Editing of Updated Operational Work Plan
- 5. To view an institution Operational work plan
- 6. To view Sub County Director's Evaluation

- Performance Contracting is part of the broader public sector reforms aimed at improving efficiency and effectiveness in the management of the public service.
- The TSC implements the PC for Heads of Institutions using the national guidelines issued by the government.
- An institution's Operational Work Plan is created from the defined Operational Work Plan, to make it relevant to the particular institution.
- > The institution Operational Work Plan is approved by the respective County Director and on behalf of the Commission Secretary, sign the PC by 15th of January.
- > Performance Contract menu is only available to Heads of institutions.



- Once the user successfully logs in, the Head of Institution will access a landing page.
- This landing page shows a "Dashboard" displaying all the activities that the Head of institution can do as shown on the extreme left of the interface;

TPAD		TEACHER PERFORMANCE APPRAISAL	AND DEVELOPMENT (TR	PAD)	A LEC No :	
Dachboard		Ol Portal > Dashboard				🛗 29th Jul, 2020
Appraisals	>					
Calcadar Of Activitics	>	Institution Name : TSC Primary School Institution Level : Primary >> (Primary Schoo	is)		9874563210	
🔳 трр	>					
рс	>					
Institution Setup Reports	÷	O Sending Appraisais	() Completed Appraisais	—	() Notifications	
i keports	11					
		My Aporales i Progress : 2020	4	dy Annual Appraisat Pro	Silves	
		Termly Progress : 2020	٢	10 7	Annual Progress	٢
		۵ چ		eight - a		





Creation of an Institution Operational Work Plan

- To access Create Operational Work Plan menu, click on "PC" menu on the dashboard.
- It will reveal two sub menus,
- "Manage PC OWP" and "PC Evaluation" as shown
- on the screen shot;

TPAD			PRAISAL AND DEVELOPMENT (TPAD) (A) TSC No	
Dashboard		HOI Portal > Dashboard			簡 29th Jul, 2020
Appraisals)	Institution Name : TSC Primary Schoo	I	IPPD Code : 9874563210	
Calendar Of Activities)	Institution Level : Primary >> (Prin	nary Schools)	Designation : Head of Instituti	on
📃 трр	>				
PC	V				
🔳 Manage PC	OWP >	1	0	0	
III PC Evaluati	ion 🔿	Pending Appraisals	Completed Appraisals	Notifications	₽
Institution Se	etup ⇒				
Reports	\rightarrow	My Appraisal Progress : 2020	My An	nnual Appraisal Progress	
		Termly Progra	ett -	Annual Progre 0 8 6	55

- > Select "Manage PC OWP" module which will reveal the following options;
- View PC
- Create OWP
- Update OWP as shown on the screen still on the extreme left.

				TSC No :
公	Dashboard		HOI Portal > Dashboard	🛗 29th Jul. 2020
Act	Appraisais Calendar Of Ivities	>	Institution Name : TSC Primary School Institution Level : Primary >> (Primary Schools)	IPPD Code : 9874563210 Designation : Head of Institution
	PC ■Manage PC OWP i∂ View PC i∂ Create OWP	~ ~ ~	1 O Pending Appraisais Completed Appraisais	O Solutions
	() Update OWP 1) Print OWP ■ PC Evaluation Institution Setup Reports	2 2 2	My Approsal Progress : 2020 Termiy Progress : 2020	al Appro sel Progress Annual Progress
			ŧ.	



> To create an institution's Operational Work Plan, select "Create OWP" menu and this action will open the "Performance Contract Criteria" landing page.

> This page will display a list of all Performance Contract Criteria.

трад	E TEACHER PERFORMANCE APPRAISAL AND DEVELOPMENT (TPAD)	O TSC No :
ြဲ Dashboard	HOI Portal 🕤 🔎 Oriteria	🋗 30th Jul. 2020
📰 Appraisals 🔿	List of PC Criteria	
Activities	FINANCIAL ATEWARDS HIP AND DISCOUTINE	Weight >> 10
ं तपम 🧮		
E PC 🗸	SERVICE DELIVERY	Weight 4410
i≣ Manage PC QWP ~		
Create OWP	CORE MANDATE	Weight >> 60
🔂 Update OWP		
Print OWP	ACCESS TO INSTITUTIONAL PROCUREMENT	Weight >> 4
🔚 PC Evaluation 🔷		
institution Setup	PROMOTION OF LOCAL CONTENT IN PROCUREMENT	Weight >> 2
Reports >		
	CROSS-CULTING	Weight >> 14

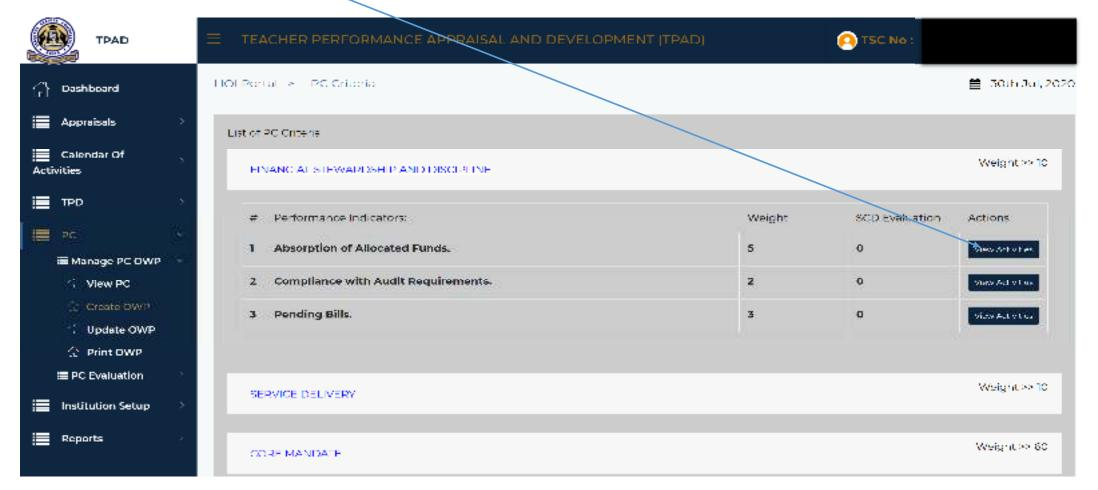


- Click on any of the "Performance Contract criteria".
- This will reveal the "Performance Indicators" of each performance criteria as shown in the interface;

TPAD	TEACHER PERFORMANCE APPRAISAL AND DEVELOPMENT (TPAD) OTSC No: O TSC No: T TSC No: T T T T T T T T T T T T T T T T T T T T T T T T T T T T T T T T T T T T T T T T T T T T T T T T T T T T T T T T T T T T T T T T T T T T T T T T T T T T T T T T T T T T T T T T T T T T T T T T T T T T T T T T T T T T T T T T T T T T T T T T T T T T T T T T T T T T T T T T T T T T T T T T T T T T T T T T T T T T T T T T T T T T T T T T T T T T T T T T T T T T T T T T T T T				
Dashboard	HOI Portal > PC Criteria			🋗 30th Jul, 2020	
Appraisals >	List of PC Criteria				
Calendar Of Activities	EINANCIAL STEWARDSHIP AND DISCIPLINE				
i∎ тро →	# Performance Indicators	Weight	SCD Evaluation	Actions	
■ R		12			
Hanage PC OWP	1 Absorption of Allocated Funds.	5	0	View Activities	
View PC	2 Compliance with Audit Requirements.	z	o	View Activities	
S. Cheele OWP	3 Pending Bills,	3	0	View Activities	
Update OWP					
D Print OWP					
PC Evaluation				Weight >> 10	
Institution Setup	SERVICE DELIVERY			Weight and	
🗮 Reports 💦	CORE MANDATE			Weight >> 60	



Click the "View activities" button on the performance indicator which will open a pop up box displaying all PC activities as shown on the next slide.



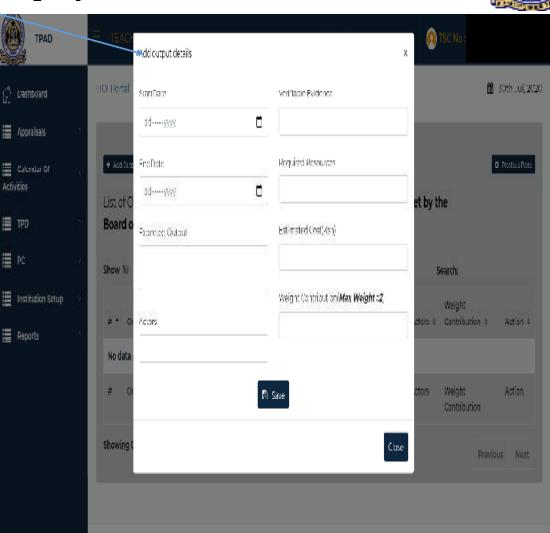


- The pop up box displays "PC activities" under each of the Performance indicators in the Performance Contract.
- To create Operational Work Plan relevant to a particular institution, the Head of Institution should click on the "Add output" button on the dialogue box.

60	A COLORADO						
	TPAD	∃ TEACH	PC Activities Under : Absorption of Allocated Funds.		ж	S TSC No :	~
ធ	Dashboard	HOI Portal	Show 10 v entries Sea	rch:			🛗 30th Jul, 2020
:=	Appraisals >	List of PC 0	Activity *	Weight \$	Action \$		
	Calendar Of Street	FINAN	 Prepare and obtain approval of school budget by the Boar of Management. 	1 2	+Add Output		Weight >> 10
≣	TPD >	π :Pi	ii. Maintain updated books of accounts.	2	+Add Output	SCD Evaluation	Actions
	PC ····································	1 AI	iii. Adhere to Public Procurement and Asset Disposal Act (2015).	1	+Add Output	0	Weir Activities
	D VIW PC	2 6	Showing 1 to 3 of 3 entries	Previous	1 Next	0	Minut Acciention
	Update OWP Print OWP	3 Pr			Close	0	Weichcthittes
	PC Evaluation						Weight >> 10
≣	Institution Setup	SERVIC	:E DELIVERY				
≡	Reports >	CORE	MANDATE				Weight >> 60



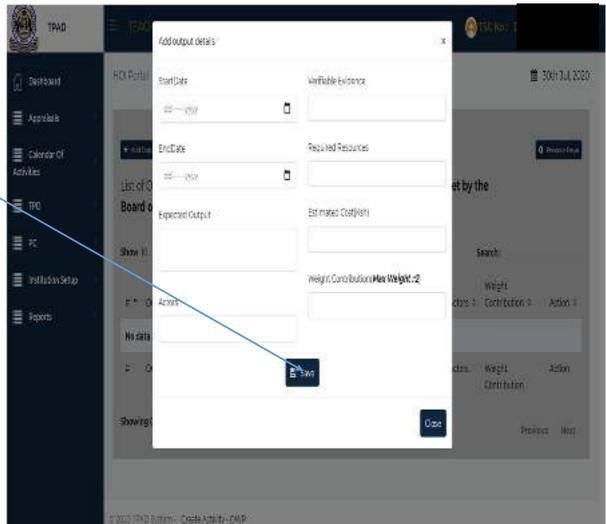
- A dialogue box on "Add output details" will be displayed and the user will be required to fill in the following fields as displayed on the form;
 - "Start date" Date that the activity commences
 - "End date" Date that the activity ends
 - "Expected output"
 - "Actors" the person responsible for the activity
 - "Verifiable evidence"
 - "Required resources" to ensure success of the activity.
 - "Estimated cost (Ksh)" The cost should be put in Kenya shillings.
 - "Weight contribution (Max Weight)"



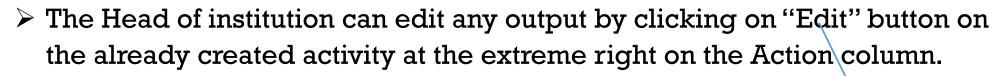




- Once you have populated all the fields indicated in the drop down box, Click "Save" button.
- To complete creating the Operational Work Plan, repeat the same process in all the activities relevant to the institution.



To Edit or Add New Output



TPAD		PPRAISAL AND DEVELOPMENT	(TPAD)	TSC No :
Destruction	HOLPortal - a - Create Activity - Open	ational Work Plan		🏙 30PrJul 2020
🔚 Appraisals 🔿				
Calendar Of Activities	• Add outputs Under PC Activ	vity >> i. Prepare and obtain a	pproval of school budget t	• Energy Strapp
📰 тро 🔿	Board of Management.	· ·		
i≣ PC ⇒	Show 10^{-10} entries			Search:
Institution Setup		fiable Start fence \$ Date \$ EndDate \$ I	Estimated Resources © Cost(Ksh) © Acto	Weight ors & Contribution & Action &
Reports >		lding 2020- 2020-10-18 actures 08-24	Finances 500000 Eng	jineers 0.02
		fiable Start EndDate I lence Date	Resources Estimated Acto Cost(Ksh)	ors Weight Action Contribution
	Showing 1 to 1 of 1 entries			Previous 1 Next



> This will prompt the "Edit OWP" dialogue box to open.



- The user can do adjustments on the intended performance criteria and click on "Save" button on each performance criteria edited.
- > Once all the intended changes have been effected, click "Close" to complete.

æ	TPAD		≡ tea	CHER PERFORM	Edit OWP	×			2 No :	
	Dashboard		HC' Port	al > Create Activi	StartDate	Verifiable Indicators			m	30th Jul, 2020
≣	Appraisals				24-Aug-2020 📋	Building structures				
	Calendar Of		+ Add	Output	EndDate	Required Resources			٥	Previous Page
Acti	vities		List o	f Outputs Under	18-Oct-2020	Finances	f school bud	get by the		
≣	TPD		Board	d of Managemer	Expected Output	Estimated Cost(Ksh)				
≣	PC	2	Show	10 v entries	Completion of the classr	500000		Sear	ch:	
≣	Institution Setup				Actors	Weight Contribution(Max Weight ::2)	Estimated		Weight	
≣	Reports		# *	Output 0	Engineers	0.02	Cost(Ksh) 🗘	Actors 0	Contribution 0	Action ©
		I	1	Completion of the classroom structure			500000	Engineers	0.02	≠ Edit
		I	u	Output		Clase	Estimated Cost(Ksh)	Actors	Weight Contribution	Action
			Showir	ng 1 to 1 of 1 entries					Previous	1 Next





TPAD ONLINE TRAINING

ON

MANAGING PC OPERATIONAL WORK PLAN

UPDATING OPERATIONAL WORK PLAN





- Based on the parameters configured in the Create Operational Work Plan interface, the Head of Institution will provide Termly Updates to the Operational Work plan.
- > This intern informs the Performance Contracting Contract Report.

- Once the Head of institution successfully logs in, she/he will access a landing page.
- The page shows a "Dashboard" displaying all the activities that the Head of institution can do as shown on the extreme left of the interface;

трад	\equiv TEACHER PERFORMANCE APPRAISAL AND DEVELOPMENT (TPAD)	O TSC No :
Deshbeard	HOLPortal > Dashboard	iii - 29th 3ul, 2020
Appraisals >		
Activities	Institution Name : TSC Primary School Institution Level : Primary >> (Primary Schools)	IPPD Code : 9674563210 Designation : Head of Institution
і тро 💦 👌		
i≣ ≈ →		
Institution Sctup	o 🛕 o	□ 0 _
Reports >	Pending Appraisais Completed Appraisais	Notifications
	Hy Appre cal Progress : 2020 Termiy Progress : 2020	Annual Progress





Updating of an Institution Operational Work Plan

- To access Update Operational Work Plan menu, click on "PC" menu on the dashboard.
- It will reveal two sub menus, "Manage PC OWP" and "PC Evaluation" as shown on the screen shot;

TPAD		NT (TPAD)
(F) Describered	HOLPortal > Dashbaerd	🋗 29th Jul, 2020
i Appraisals	Institution Name : TSC Primary School	IPPD Code : 9874563210
Callendiar of Activities	Institution Level : Primary >> (Primary Schools)	Designation : Head of Institution
ТРО 🔰		
PC		
🔚 Manage PC OWP 👋	1 🙍 0	• • =
I≣ PC Evaluation →	Pending Appraisals Completed Appraisa	Notifications
institution Setup 🔗		
Reports >	My Appreisal Frogress : 2020	My Annuel Appraisal Progress
	Lermly Progress : 2020	Annual Program





> Select "Manage PC OWP" module which will reveal the following options;



- View PC
- Create OWP
- Update OWP as shown on the screen shot.

Ф трад	■ TEACHER PERFORMANCE APPRAISAL AND I	DEVELOPMENT (TPAD)	🙆 TSC No :	
Dashboard	HOI Portal > Dashboard			🛗 29th Jul, 2020
Appraisals Appraisals Activities	Institution Name : TSC Primary School Institution Level : Primary >> (Primary Schools)		IPPD Code : 9874563210 Designation : Head of Institution	
TPD >>	1 O Pending Appraisals Con	npleted Appraisals	O Notifications	
 G Update OWP G Print OWP ■ PC Evaluation → 	My Appraisal Progress : 2020	My Annual	Appraisal Progress	
Reports	Termly Progress : 2020	10 #	Annual Progress	<u>.</u>
	46	th l		



- To update an institution's Operational Work Plan, select "Update OWP" menu and this action will open the "Update OWP" landing page.
- > This page will display a "List of Performance Contract Criteria".

TPAD	E TEACHER PERFORMANCE APPRAISAL AND DEVELOPMENT (TPAD)	TSC No :
Dashboard	HOI Portal > Update Operational Work Plan	🛗 30th Jul, 2020
📕 Appraisals 💦	List of #C Criteria	
Calendar Of Activities	FINANCIAL STEWARDSHIP AND DISCIPLINE	Weight >> 10
🔳 трр >		
E PC v	SERVICE DELIVERY	Weight >> 10
I Manage PC OWP →		
🗟 View PC	CORE MANDATE	Weight >> 60
Create OWP		
G ^L Update OWP		Weight >> 4
G Print OWP	ACCESS TO INSTITUTIONAL PROCUREMENT	AAGIGUT -> 4
PC Evaluation		
🔳 Institution Setup	PROMOTION OF LOCAL CONTENT IN PROCUREMENT	Weight >> 2
Reports >		
	CROSS-CUTTING	Weight >> 14



Upon clicking on any of the "Performance Contract Criteria", this will reveal the "Performance Indicators" of each criteria as shown in the interface;

	TPAD	Ì	ŧ τe	EAC	HER PERFORMANCE APPRAISAL AND DEVELOPMENT (TPAD)		🦲 тас	No :	
ធ	Dashboard		HQI Por	orta	I > Update Operational Work Plan				🛗 30th Jul, 2020
	Appraisals	2	List of	of PC	Criteria				
Act	Calendar Of ivities	>		EIP	IANCIAL STEWARDSHIP AND DISCIPLINE				Weight >> 10
	TPD	>						SCD	
≣		~	#	#	Performance Indicators:	Weight		Evaluation	Actions
	Manage PC OWP	~	1	1	Absorption of Allocated Funds.	5		0	View Activities
	C View PC		2	2	Compliance with Audit Requirements.	2		0	View Activities
	O Update OWP		3	3	Pending Bills.	3		0	View Activities
	Print OWP PC Evaluation	>							
=		>		SE	RVICE DELIVERY				Weight >> 10
	Reports	>							
				co	RE MANDATE				Weight >> 60

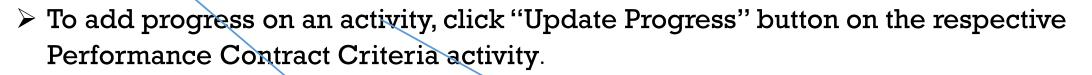


Click on "View activities" button on the Performance Indicator which will open a pop up box displaying all PC activities as shown on the next slide.

TEACHER PERFORMANCE APPRAISAL AND DEVELOPMENT (TPAD) 🙆 TSC No : TPAD HOI Portal > Update Operational Work Plan 🗂 Both Jul, 2020 Dashboard Appraisais List of PC Criteria Calendar Of Weight >>10 FINANCIAL STEWARDSHIP AND DISCIPLINE Activities TPD 5CD Evaluation Actions. π Performance Indicators: Weight. Manage PC OWP Absorption of Allocated Funds. 5 Ó. View Activities 💭 View PC Compliance with Audit Requirements. 2 0 2 view Activities Create OWP Pending Bills. 3 0 3 view Activities Print OWP. PC Evaluation Weight << 10 Institution Setup SERVICE DELIVERY. Reports Weight >> 80. CORE MANDATE.



> The "PC activities" pop up box displays activities under each of the Performance indicators in the Performance Contract.



TPAD	≡ TEACH	PC Activities Under : Absorption of Allocated Funds.		* TSC No :	
Dashboard	HOI Portal	Show 10 v entries	Search:		🋗 30th Jul, 2020
Appraisals	List of PC 0	Activity *	Weight > Action +		
Calendar Of Activities	FINA	i. Prepare and obtain approval of school budget by the Board of Management.	2 If Update Progre		Weight >> 10
🔳 трр		ii. Maintain updated books of accounts.	2 Of Update Progre	SCD	
	E E	ili. Adhere to Public Procurement and Asset Disposal	1 If Update Progra	Evoluatio	on Actions
III Manage PC OWP	- 1 4	Act (2015).		0	New Actuation
C View PC	2 6	Showing 1 to 3 of 3 entries	Previous 1 Ne	ext. 0	Wine Address
C Pent OVE	3 P		¢.	0	When Accurate
EPC Evaluation					
Institution Setup	SER	VICE DELIVERY			Weight >> 10
Reports					
	соя	RE MANDATE			Weight >> 60





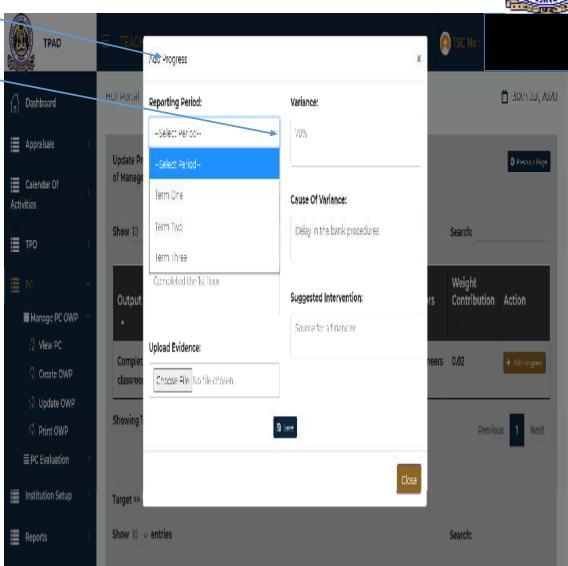
> This action will open the "Operational Work Plan activities" landing page.



Click "Add Progress" button for the PC activity intended and a dialogue box on Add Progress will open.

e	TPAD		E TEACHER PER-OF	TEACHER PEP-ORMANCE APPRAISAL AND DEVELOPMENT (IPAD)									
ណ៍	Dashboard		HOI Portal 🔹 Update Ow	p ActiVities							🇰 30th Jul, 2020		
	Approisals Calendar Of ities	> >	Update Progress for PC Ac of Management.	Update Progress for PC Activity >> i. Prepare and obtain approval of school budget by the Board of Management.									
:=	סייד		Show 10° \sim entries							Search:			
	PC Institution Setup	- S- - S-	Output	Verifiable Evidence	StartDate	EndDate	Resources	Estimated Cost	Actors	Weight Contribution	Action		
≣	Reports	>	Completion of the classroom structures	Building structures	2020-08- 24	2020-10- 18	Finances	500000	Engineers	0.02	+ Avid Program		
			Showing 1 to 1 of 1 entries							Previo	us 1 Next		
			Target >> Absorption of All Show 10 - <- entries	located Funds.						Search:			

- On the displayed "Add Progress" dialogue box, fill all the fields;
- "Reporting period"- On the "Reporting Period" click on the drop down tab and select the period, which should be either Term one, Term Two or Term Three.
- "Actual Achievement (%)" Input the achievement of the progress as a percentage
- "Description of Achievement" Describe the achievement made
- Any "Variance"
- "Cause of Variance" Any cause of variance
- "Suggested Intervention" Suggest any intervention and
- "Upload Evidence" if any.



- Once you have filled all the fields indicated in the dialogue boxes, Click "Save" button.
- To complete updating the Operational Work Plan, repeat the same process in all the activities intended to update and then click "close" button to finish.

трад	- TEACH Add Progress	×	TSC No :
Dashboard	HOI Portal Reporting Period:	Variance:	🛗 30th Jul, 2020
Appraisals	Update Pr		© Previous Page
Calendar Of Activities	of Manage Actual Achievement in % :	Cause Of Variance:	
📰 трр 🔅	Show 10 Description of Achievement:		Search:
PC >	Output	Suggested Intervention:	Weight rs Contribution Action
Institution Setup	Complet Upload Evidence:		neers 0.02
Reports	Chassroon Chasse File No file chosen		Neers 0.02
	Showing 1		Presions 1. Next
	Target >> ,	Close	
	Show 10 v entries		Search:



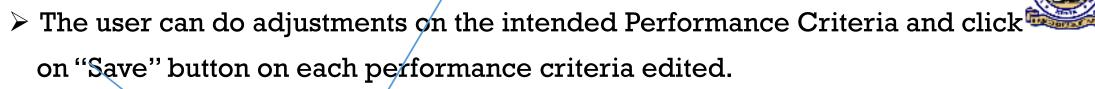


To Edit an Activity

To edit any activity, the Head of institution should click on "Edit" button on the "Update Operational Work Plan Activities" page under "Target" as shown on the screen shot below;

∫n] Deshboard		Output		Verifiable Evidence	StartDate	EndDate	Resources	Estimated Cost	Actors	Weight Contribution	Action
Calendar Of Activities	s.	Completion of t classroom struc		Building structures	2520-08- 24	2020-10- 18	Finances	500000	Engineers	0.02	+ Ann Fragress
і трр	2	Showing 1 to 1 of	1 entries							Provid	Next
PC	ž.	Target >> Absorption of Allocated Funds.									
I Reports	5	Show 10 ⊸ entr	165				_			Search:	
			Reporting Period	Actual Achievement (%)	Description	Variance	Cause Of Variance	Suggested Interventio		nce D	ate Action
		Completion T of the classroom structures	ſenm One	30	Completed first floor	70%	Delay in the bank procedure	Source for financier	а <mark>е х</mark>		oth 2311. 11 120
		l Showing 1 to 1 of	1 entries						62	Provid	ius 1 Next

> This action will prompt the "Edit Progress "dialogue box to open.



> Once all the intended changes have been effected, click "Close" button to finish.

TPAD	TEACH Fdir Frogress	×	TSC No :	
Dashboard	Output Reporting Period:	Variance:	s Contributi	ion Action
📰 Appraisais 🔿	Term One	70%		
Activities	Complet classroot 30	Cause Of Variance:	eers 0.02	◆ Acci Fregress
aat 📑	Showing 1 Description of Achievement:	Delay in the bank procedures	Pri	evious 1 Next
III (PC)	Completed Fist floor	Suggested Intervention:		
Institution Setup	Show 13	Source for a financian	Search:	
Reports /		Su-2	_	
	ActMtles	Close	Evidence	Date Action
	Complet of the first floor classroom structures	the bank financier procedures	n view	30th 2 sJV Jul 2020
	Showing 1 to 1 of 1 entries		Pri	avious 1 Next







TPAD ONLINE TRAINING

ON

MANAGING OPERATIONAL WORK PLAN

> How to view an Institution's Operational Work Plan

➢ How to View Sub County Director's Evaluation



How to View an Institution's Operational Work Plan

- Once the user successfully logs in, the Head of Institution will access a landing page.
- This landing page shows a "Dashboard" displaying all the activities that the Head of institution can do as shown on the extreme left of the interface;

S	TPAD		TEACHER PERFORMANCE APPRAISAL	AND DEVELOPMENT	(TPAD)	🔼 TSC N	•		
G	Dachboard		HOI Portal > Dashboard				🗎 29th Jul, 2020		
≡	Appraisals	>							
=	Colondar Of		Institution Name : TSC Primary School		IF	PD Code: 9874563210			
_	ivities	<i>.</i>	Institution Level : Primary >> (Primary School	ois)	Designation : Head of Institution				
	тро	>							
≡	PC	>							
	Institution Setup	>	0	0	ſ	- o	Ø		
≡	Reports	>	Pending Appraisais	Completed Appraisais	•	Notifications	_		
			My Aporaisel Progress : 2020		My Annual Ap	opre leaf Proxinees			
			Termly Progress : 2020	۲		Annual Prog	iress 💽		
					10 a të a				





 \succ To access "View PC" menu, click on "PC" module on the dashboard.

- It will reveal two sub menus, "Manage PC OWP" and "PC Evaluation" as shown on the screen shot;

Ф трад		AD) OTSC No:			
Dashboard	HOI Portor > Dashboard	🏥 29th Jul, 2020			
🗮 Appraisals >	Institution Name : TSC Primary School	IPPD Code : 9874563210			
Calendar Of 5	Institution Level : Primary >> (Primary Schools)	Designation : Head of Institution			
ТРД >					
PC ~					
E Manage PC OWP PC Evaluation	1 0 Pending Appraisals Completed Appraisals	O Solutions			
Institution Setup					
Reports >	My Appraisal Progress : 2020 My	Annual Appraisal Progress			
	Termly Progress : 2020	Annual Progress			

- > Select "Manage_PC OWP" module which will reveal the following options;
- View PC
- Create OWP
- Update OWP as shown on the screen still on the extreme left.

TPAD TPAD											
C Deshboerd	HOI Portal 🤌 Dashboard			🋗 29th Jul. 2020							
Appraisais Appraisais Calendar Of Activities	Institution Name : TSC Primary School Institution Level : Primary >> (Primary Schools	IPPD Code : 9874563210 Designation : Head of Institution	1								
TPD > PC > Manage PC OWP > i∂ View PC i∂ Create OWP] Pending Appraisais	O Completed Appraisais	O Notifications	a i							
G Update OWP Iri Print OWP ■ PC Evaluation 1 Institution Setup 2 Reports 2	My Approxal Progress : 2020 Termiy Progress : 2020	للان Annu ع ق ق	al Appro sel Progress Annual Progress								





> Click on "View PC" button, which will land you to "View PC" landing page.



From this page you will be able to view Measure Units, Weight, Target and Number of Activities of each Performance Indicator under each Performance Criteria.

Ф ТРАД		TEACHER PERFORMANCE APPRAISAL AND DEVELOPMENT (TPAD)								
C) Dashboard	HOLPOILAL A NAW PC	🛗 Isro Aug, 2020								
I Appraisais	Performance Criteria	Performance Criteria Performance Indicators								
Activities	FINANCIAL STEWARDSHIP AND DISCIPLINE	Performance Indicators	Measure Units	Weight	Target	No. of Activities				
		Absorption of Allocated Funds.	96	5	100	o				
I≣ Manage PC OWP →		Compliance with Audit Requirements.	36	ż	100	o				
Greate OWP		Pending Bills.	%	3	1	0				
Gi Update OWP										
Li Print OWP	SERVICE DELIVERY	Performance Indicators	Measure Units	Weight	Target	No. of Activities				
Image PC Evaluation →		Implementation of Citizens Service Delivery Charter.	%	4	100	0				
i Reports >		Application of Service Delivery Innovation.	96	3	100	0				



View Sub County Director's PC Evaluation

- Once the user successfully logs in, the Head of Institution will access a landing page.
- This landing page shows a "Dashboard" displaying all the activities that the Head of institution can do as shown on the extreme left of the interface;

S	TPAD		IANCE APPRAISAL AN	ID DEVELOPMENT ((TPAD)				
G	Dachboard	HOI Portal > Dashboard					曽 29th Jul, 2020		
	Appraisals >								
=	Calendar Of	Institution Name : TSC P	imary School		IPPD	Code: 9874563210			
Acti	vities	Institution Level : Prima	ry >>(Primary Schools)		Desig	Designation : Head of Institution			
≡	тро >								
≡	PC >								
≡	Institution Setup	0		0		0	B i		
≡	Reports >	Pending Appraisais	-	Completed Appraisais	-	Notifications	•		
		My Apionales Progress : 202	2		My Annual Appra	isal Prograss			
			Termly Progress : 2020	۲		Annual Progress	۲		
		10			10				
		۵ 5			a a cloth				
		อั ด			ž a –				



- \succ Click on "PC" module on the dashboard.
- It will reveal two sub menus, "Manage PC OWP" and "PC Evaluation" as shown on the screen shot;

Ф ТРАО	=	TEACHER PERFORMAN	NCE APPRAISAL	AND DEVELOPMENT	(TPAD)		A TSC No :	
C Dashboard	H	OLPortal > Dashboard				_	_	🇯 29th Jul, 2020
Appresisals Calendar Of	2	Institution Name : TSC Prime	ary School			IPPD Code : 9874563210		
Activities		Institution Level : Primary	>> (Primary Schoo	ls)		Designation	: Head of Institution	
	÷.							
■ Manage PC OWP ■ PC Evaluation] Pending Appraisals	4	() Completed Appraisals		—	() Notifications	2
Institution Setup	215				_	_		
Reports	2	My Appraisal Progress : 2020			My Annua	Appraisal Pro	gress	
		10 8	mly Progress : 2020		10 8-		Annual Progress	<u>.</u>
		a seidht			Muidht.			





> Select "PC Evaluation" and it will reveal "View SCD Evaluation" button and



PC Contracts landing page.

Ф ТРАД	≡ те		PERFORMANCE AP	PRAIS & LAND	DEVELOPMENT (TPAD)		O TSC No :	
G Dashboard	HOI PO	rtal > P	contracts					
E Appraisals	т	ilter Sea	arch					
Activities		Yea	r					
→ 0 = T ■ → 1 = 0 = 1			- Add Year		~	Q ×	stron	
i≣ Manage PC OWP →								
PC Evaluation	List o	f Performer	nce Contracts					
Evaluation	Show	$\sim ent$	tries				Search:	
Institution Setup		Year. 🗘	OWP Submission Date 😫	Total Criteria 🗘	Iotal Performance Indicators 🗣	Total Activities \$	OWP Completion Status ©	Actions ©
🗮 Reports 💦 🤇	1	2018		6	0	0	Incomplete	de View PC
	2	2017		0	٥	0	Incomplete	· Mass TC
	3	2020		6	21	60	Incomplete	Weins St.



shown on the interface below;

TPAD	-	∃ TEA	CHER P	ERFORMANCE AP	PRAISAL AND	DEVELOPMENT (TPAD)		() TSC No :	
$\binom{n}{r}$ Dashboard		HOI Port	al A P	C Contracts					
Appraisals	>	T Fil	lter Sea	rch					
Calendar Of Activities	>		Yor						
📃 тро	>			Add Year		×	Q 56	arch	
E PC	\sim								
I≣ Manage PC OWP	>								
i≣ PC Evaluation	<u> </u>	List of F	Performan	ce Contracts					
G View SCD Evaluation		Show I	0 v ent	ries				Search:	
Institution Setup	5	# *	Year. ¢	OWP Submission Date #	lotal Criteria ≑	Iotal Performance Indicators \$	total Activities \$	OWP Completion Status \$	Actions ¢
Reports	>	1	2018		6	0	0	Incomplete	Reference IPC
		2	2017		0	0	0	Incomplete	CONTRACTOR
		3	2020		6	21	60	Incomplete	de view PC





On the contract year that you want to view, click "View PC" on the Action column at the extreme right.



TPAD	1	E TEACHER I	PERFORMANCE API	PRAISAL AND I	DEVELOPMENT (TPAD)		○ TSC No :	
() Dashboard		HOI Portal > P	PC Contracts					
Appraisals	5	▼ Filter Sea	arch					
iॖॖॖ Calendar Of Activities	>	Yea						
📃 ТРО	>		Add Year		v	Q Se	ardh	
ii PC	~							
🗏 Manage PC OWP	- 5							
PC Evaluation	~	List of Performa	nce Contracts					
ြို့ View SCD Evaluation		Show 10 🐰 en	tries				Search:	
Institution Setup	>	# ≜ Year. ≑	OWP Submission Date 单	Total Criteria ≑	Total Performance Indicators 0	Total Activities 0	OWP Completion Status \$	Actions #
Reports	>	1 2018		6	0	o	Incomplete	STANDARD (STANDARD)
		2 2017		0	Ď	0	Incomplete	an Mow PC
		3 2020		6	21	60	Incomplete	to Vew PC

From this "SCD Evaluation and Comments" page, you will be able to view SCD Evaluation and comments on the "PC Contract year" you intend to view.



Also View the Measure Units, Weight, Target, SCD Evaluation and SCD Comments of each Performance indicator under each Performance Criteria

TPAD	=	E TEACHER PERFORMANCE APPRA	ISAL AND DEVELOPMENT (TPAD)	
Dashboard		HOI Portal > SCD Evaluation & Commen	its.	
Appraisals	÷ .		O Pre-	vious Page
E Calendar Of Activities	-	PC Contract Year: 2018		
🔳 тро	->	Performance Criteria	Performance Indicators	
i≣ PC	•	Financial Stewardship and Discipline	Performance Measure Units Weight Target SCD Evaluation SCD Comments Indicator	5
Institution Setup	->			
Reports	•	Service Delivery Indicators	Performance Measure Units Weight Target SCD Evaluation SCD Comments Indicator	5
		Core Mandate	Performance Measure Units Weight Target SCD Evaluation SCD Comments Indicator	5
		Access to Institutional Procurement	Performance Measure Units Weight Target SCD Evaluation SCD Comments Indicator	5







THE END