



TEACHER PROFESSIONAL DEVELOPMENT

(TPD)





TPD SYSTEM MODULE

- The module enables the teacher to develop a Teacher Support Professional Program, update and track progress in the implementation and provide feedback on the TPD Continuing Professional Education (CPE). They are two TPD sub modules in the system;
- Appraisal based TPD
- CPE based TPD

For now we look at the TPAD TPD.

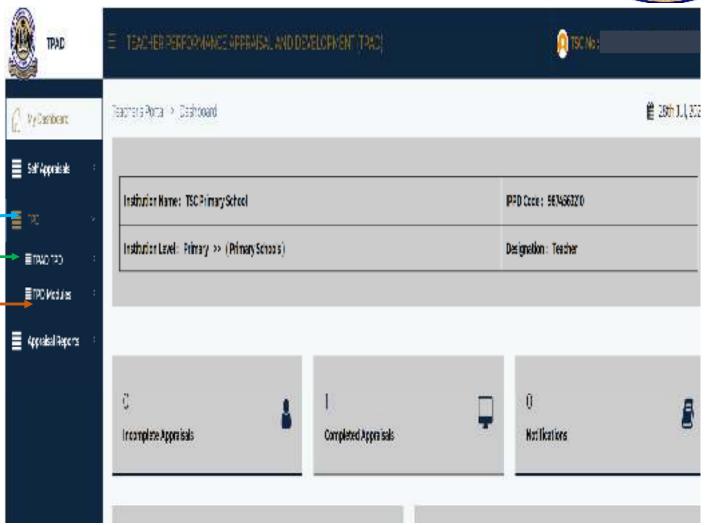


THE REAL PROPERTY OF THE PARTY OF THE PARTY

Log in to access the Dashboard, below my dashboard a menu is displayed.

Step 1: click on TPD, a submenu drops with 2 sub modules

TPAD TPD and TPD Modules.





APPRAISAL BASED TPD (TPAD TPD)

- The professional gaps in TPD are identified during self evaluation where a teacher identifies some professional gaps in his area of specialization.
- The appraiser also shares with the teacher during the appraisal meeting, the teacher's professional gaps identified during the appraisal period.
- Then they both (appraise and the appraiser) agree on the professional gap and develop a support plan to help the teacher with the gaps.
- A TPD support plan should be planned carefully with a view to it being implemented during the following appraisal period.

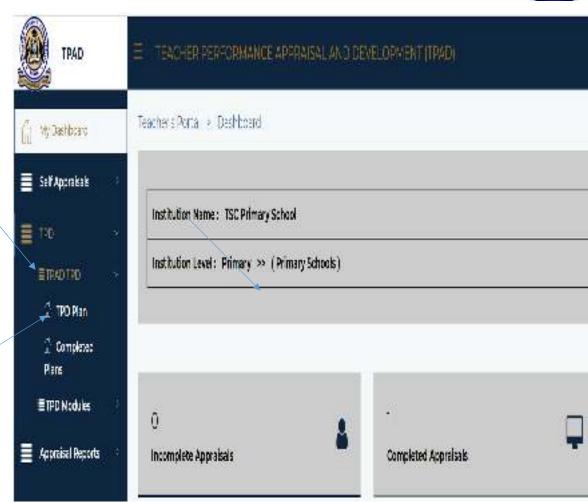




Step 2: TPAD TPD for the appraisal based TPD click on TPAD TPD.

A drop down submenu is then revealed showing TPD plan and completed plans.

Step 3: Click on TPD Plan to update the plan





The interface below is revealed, it displays year and term of the appraisal, total gaps identified. Teachers will have identified the performance gaps in the appraisal stage categorized as the pre-set gaps categories and sub-categories. Click View to continue





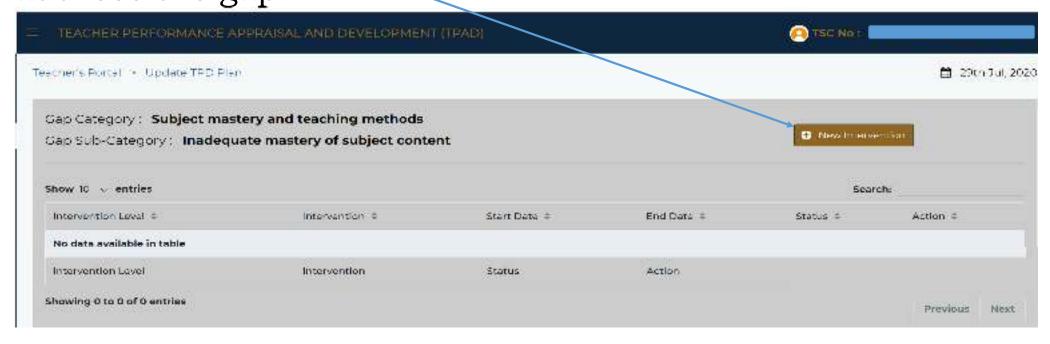
On clicking view the teacher is able to see the details of the gap category and sub-category he/she had defined during appraisal, see number of interventions per gap category and number of completed activities. Click on update on the action tab.



			▼ Filter Search
		Search:	
Gap Sub-Category ‡	Set Interventions ‡	Completed =	Action #
Inadequate mastery of subject content	0	0	en Undere
Gap Sub-Category	Set interventions	Completed	Action
	Inadequate mastery of subject content	Inadequate mastery of subject content	Gap Sub-Category Set Interventions Completed Inadequate mastery of subject content



The interface below is displayed, with the specific intervention attached to a gap category they had undertaken with the completion status as shown below. Click New intervention to add proposed interventions to address the gap.









The Hoi will use Institutional interventions and field officers will use zonal/subcounty interventions to input data for teachers. Individual teacher will use the tab on personal interventions,

Alabor (otecventians)	
Institutional interventions Zonal / Subsciunty Interventions	
Personal Interventions	
institutional Level Interventions	
Surface United ventilisars	
Add intervention	4
Sart Con-	
111 - 2009	=
End Mare	
ddyyyy	
Treining / Capacity Building Institution	
Relevant Course Studies	
✓ Submit	
	Clos

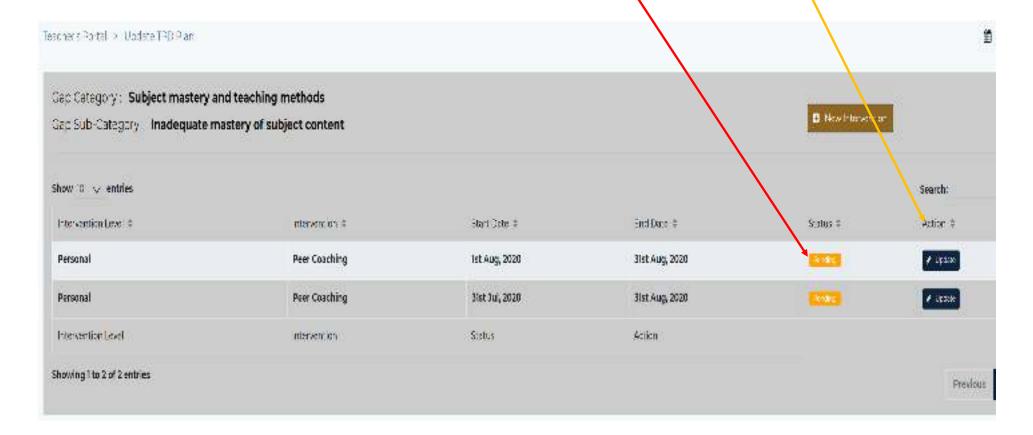
Select the intervention and set the start and end date for the same using the caler dar as shown.

metitutional interes	mhinne	200	mt/	SHIIIS	SIII!	tar my	ta eventiment	
Personal Interventi	SPERIO							
	1%	erso	Hal	inte	rve	tio	145	
Intervention				teeds				
Rear coaching				AUG				
Start Date				31				
SSWW				and the				82
Laurence VVVV	- 5		ac.c	usta	000			
For Clare	43	1020				100	940	
nn		M		w	3	-	*	c
	140	-			0.0	127		
	99						. 100	
	16	10	10	60	900		**	
	22		33		20		**	
	20	0					102	



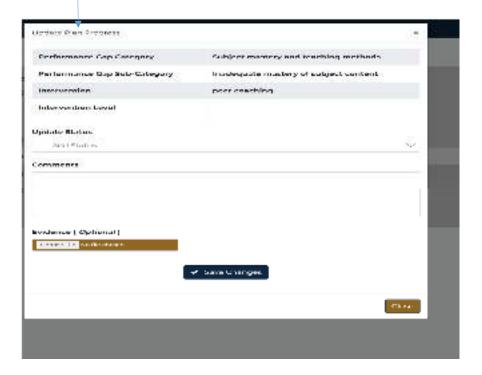
THE TRUE THE THE WAY IN THE THE

The interface will now appear having pending as the status of the intervention for the gap. Click on the action button Update if the status of the intervention has changed.





A pop up menu will appear, showing the gap, the sub-gap the intervention chosen.



Input the new status as shown they are either ongoing, completed and revised, choose one...

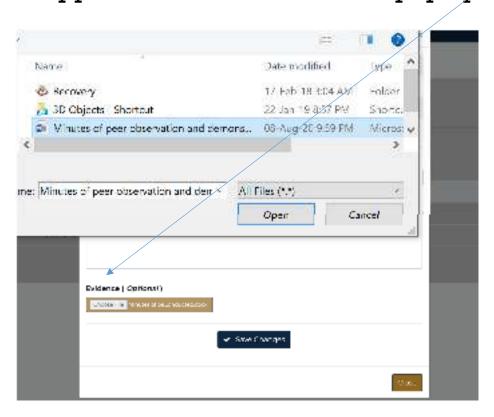


evilla.	Locate syntrogress		*
	Performance they Coloques	National renders and in adequired rate.	
p metho	Performance Capitals Calegory	(replayed constant of adding material	
ubject o	John Andres	per acating	
	betrogenden Leuri		
/	Update States		
	rantismi, t		-
/ [4dd 21stus		
<u>/</u>	On-Gdrg		
	Congressi		
	Fev/sed		П
	Zinner File Stational con-		$\overline{}$
		ef save thringes	
	·	- constitution	
			Down .



When the teacher has completed an intervention and has some evidence, he/she uses the button below to choose file. A window will open showing your files select the document and click open the documents title will appear click save and on the pop up box confirm by clicking okay.









The interface which appears will show the gap and subgap and the intervention start and end dates and the new status which is completed.







The interface will now display all the gaps identified and the number of set interventions for each sub-category gap and status.



It is required that the appraiser will check the level of achievement of the appraisee while implementing the TPD Plan







END